

### STATISTICS SIERRA LEONE (Stats SL)

### Credible Data for National Development

# SIERRA LEONE EXPERIENCE IN PARTNERSHIPS DURING THE COVID-19 By

Prof Osman A Sankoh, DSc

Statistician General and CEO

15th October 2020



### Background

- First infections of coronavirus disease (COVID-19) reported in China at the end of 2019.
- World Health Organization (WHO) declared COVID-19 a pandemic on 11 March 2020.
- The President of Sierra Leone declared a State of Public Health Emergency on 24<sup>th</sup> March 2020 for a period of 12 months
- Sierra Leone registered the index case on 31st March 2020.



### **Actions Taken...1/2**

- The National Covid-19 Response Centre, NaCOVERC was formed by the President
  - Administer surveillance, contact tracing and case management of covid-19 related cases.
  - Ministry of Health and Sanitation technical response
  - The Sierra Leone Military Force largely logistics
- Establishment of an inter-ministerial committee to guide on policy issues in relation to COVID-19
- The President established in June 2020 the Scientific and Technical Advisory Committee on Emergencies (STAGE –C19)
  - Statistician General a member of STAGE



#### **Actions Taken...**

- All international borders were closed
  - Focus on the Freetown international airport and the major border crossing points with Guinea and Liberia
- In-country diagnostic capacity at three public health laboratory facilities
  - Quality assurance linkages established with South Africa, Senegal and the United States
- Inter- and Intra-districts lockdowns effected
- Heightened risk communication, training and propositioning of supplies at strategic positions.



# **Stats SL Key Interventions**

- Stats SL, as the source for credible official statistics in Sierra Leone, has provided the following:
  - Technical support to the various pillars of the Emergency Operational Centre.
  - District maps to co-ordinators for district response.
  - Conducted Sierra Leone COVID-19 Socio-Economic Impact Monitoring Survey with support from World Bank / UNICEF
  - Collaboration with national and international partners: Directorate of Science Technology and Innovation, Ministry of Information and Communication, Ministry of Health and Sanitation, GRID3, ESRI, Maxar Technologies, UNECA and Global Partnership for Sustainable Development Data
    - Provision of timely and accurate population and infrastructure data to enhance the government's response to COVID-19 through geospatial datasets, analyses, and tools under an open, non-commercial license



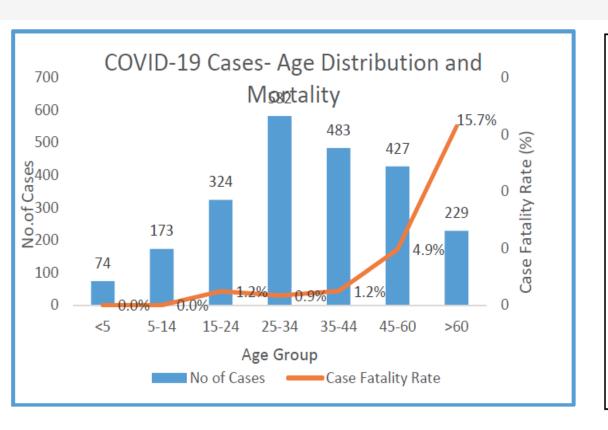
# Some Key Results ...1/4 WHO/CDC/MoHS/Stats SL

This is the **28th week** of the COVID-19 outbreak in Sierra Leone (Epi Week 41) -- As of **10th October**, **2020** 

- There were 2,300 confirmed COVID-19 cases, 72 deaths and 1725 recoveries
- There were 5 new COVID-19 cases, 2 recoveries and 0 death reported in the last 24 hours.
- There are currently 503 active cases in treatment/isolation centres
- **760 COVID 19 tests** were conducted in the last 24 hours in five laboratories. Positivity rate was **0.7 %**.
- Total COVID-19 tests conducted to date is 46,877(6.12/1000)
- Overall Case Fatality Rate (CFR) is 3.1%
- Current bed occupancy in COVID 19 community treatment and care centres (CTC/CCC) nationally is 6.1 %
- Nationwide cumulative discharges from quarantine homes is 11,511
- 236 (10.3%) COVID-19 cases are among health workers



# Some Key Results ....2/4



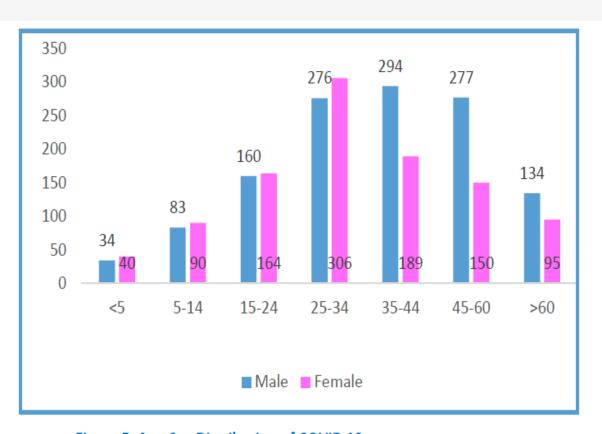
#### Mortality

- 67% of deaths are males
- 33% of deaths are females
- Average age of COVID-19 related deaths= 58 years
- Overall CFR=3.2%
- CFR among males=4.2%
- CFR among Females=2.4%
- CFR among cases >60 years=15.7%
- CFR among 45-60 years is 4.9%

Figure 4: Age Distribution and Age Specific CFR of COVID 19 cases



# Some Key Results ....3/4

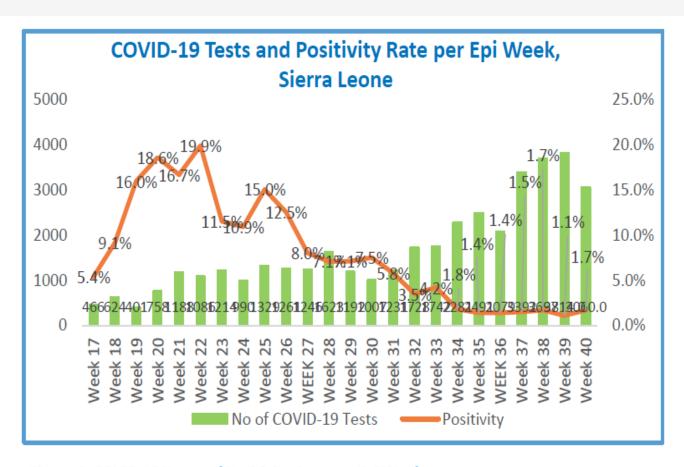


- Males= 54.1 %
- Females =45.9%
- Median Age all Cases= 33 years (range <1-98 years)</li>
- Median age females = 30 years
- Median Age Males= 35 years
- More males affected after 35 yrs
- Cases < 45 years = 73%

Figure 5: Age-Sex Distribution of COVID 19 cases



# Some Key Results ....4/4





46,877

**Total COVID-19 Tests** 

6.12

Tests/1000 population

Figure 6: COVID 19 Test and Positivity Rate per Epi Week



# STATISTICS SIERRA LEONE (Stats SL)



Thank You!

**Credible Data for National Development** 

